

# Ocea

SHOWER TROLLEY • HYDRAULIC VARIABLE HEIGHT







### **BUILT TO LAST**



#### **COMFORT**

- > Hydraulic variable height
- > Removable headrest
- > 4 castors ø 150mm 3 with brakes and 1 directional



#### **ACCESSIBILITY**

- > Hydraulic variable height from 65 to 102cm
- > Bilateral control
- > Folding side rails under the tray to facilitate patient transfer from bed to trolley



#### **SAFETY**

- > 200kg patient weight capacity > Polyester padded tub with reinforced PVC covering
- Side rails are entirely made of stainless steel
   Structure with anti-corrosion
   Stainless steel welded pushbars

- > 4 shock absorbers



#### **HYGIENE**

- > Entirely welded tub
- Wide weldings to facilitate cleaning
- > Welded drain
- > Evacuation hose Ø 50 mm with retaining ring
- > Smooth evacuation hose to avoid germs retention and unpleasant odours
- > Hose retaining ring to avoid water leakage during transfer









**200** kg











HIGH POSITION

## STANDARD FEATURES

Hydraulic variable height from 65 to 102cm

Bilateral control

Steel base and elevation structure with anti-corrosion treatment

Grey epoxy polyester finish

ABS tray

Polyester padded tub with reinforced PVC covering

Evacuation hose with stopper (ø int. 50mm, ø ext. 60mm)

and retaining ring
Removable headrest
4 castors \( \text{0.150mm}, \( 3 \) with brakes and 1 directional

Folding stainless steel side rails

Stainless steel welded pushbars

4 shock absorbers

200kg patient weight capacity

2390-01

Fixed top (3° incline)

2392-01 Gas-spring assisted top (from 0° to 5° incline)



Evacuation hose Ø int. 50 with stopper



Hose retaining ring





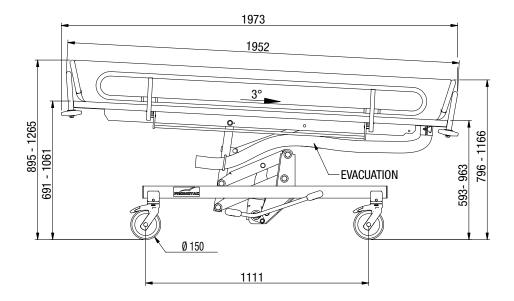
\* Plant installed, must be ordered with initial order

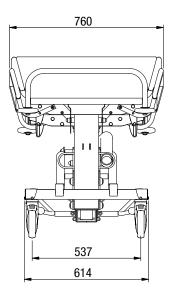


23127-01

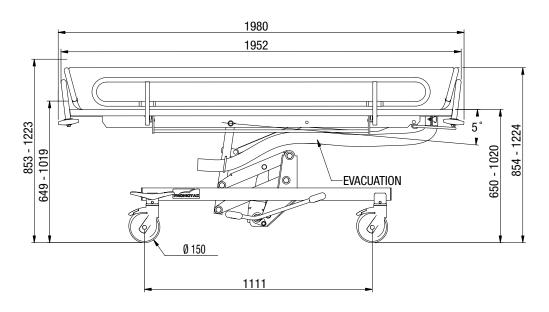
NET WEIGHT : 108 KG GROSS WEIGHT : 143 KG PACKAGE VOLUME : 1.65 M<sup>3</sup>

# 2390-01





# 2392-01



## 2390-01 & 2392-01

